

standard rainbowlite



How to specify

The following points should be specified when ordering a Rainbowlite unit:

Product:	Standard Rainbowlite							
Shape:	☐ Dome ☐ ☐	Pyramid						
Size:	As required (see table below) X							
Aluminium	☐ Mill finish	☐ Powder Coated						
Finish:								
Colour:		□ White						
		□ Bronze						
		☐ Charcoal						
		☐ Black ☐ Light Grey						
Glazing	☐ Acrylic	☐ 6.38mm (PVB Laminated Safety Glass)						
Material:		Other						
Colour:	☐ Clear	☐ Clear ☐ Cool Bronze ☐ Cool Grey ☐ S10 Silver ☐ White Translucent (Opal) ☐ Other						
	☐ Opal							
	Light Bronze							
	☐ Grey							
Type:	☐ Single Glazing	☐ Double Glazing						
Ventilation:	Louvre	Hinged						
	☐ Fixed (permanently open)	☐ Manual Opening Unit						
	☐ Variable (manually	Electrical Opening Unit						
	controlled – only available in mill finish or anodized)	Access Hatch						
	millimism of anodized)	Accessories for Hinged Units:						
		Extendable Rod						
		☐ Handle directly on mechanism						
	Other colours and thicknesses available on reques							

Standard Rainbowlite in Acrylic or Glass

A standard range in a variety of shapes and sizes, with or without ventilation.

A Rainbowlite unit consists of a self-flashing aluminium frame, designed to fit onto any type of roof.

A) Pitched roof — tiles, slate, corrugated iron or thatch.

B) Flat roof - concrete or IBR, etc.

The base frame is welded on four corners for maximum security. The glazing is fastened by an aluminium angle onto the base frame in a way that allows thermal movement for the glazing material, and for condensation.

The Rainbowlite standard range is available in domes, 30° pyramids and flat glaze units (glass units are available in additional shapes and sizes other than the standard ones). Aluminium frames and ventilation systems are available in mill finish or powder coated. Glazed tops are available in a choice of colours, to allow solar energy control (heat build-up), through various light and thermal transmissions.

Ventilation System (not available in round units)

A) Louvre Type – The ventilation system, fitted onto the aluminium base frame, allows airflow on four sides. Airflow can be permanent (fixed) or controlled manually (variable) by a sliding aluminium shutter. The variable option is only available for mill finish or anodized units. Weather guard and insect mesh are standard. When fitted, the ventilation system adds on only 100mm in height.

B) Hinged Type – Is available with an electrical or manual opening mechanism. The manual opening mechanisim can have a handle directly fitted to the skylight or, if you cannot reach the skylight, an extendable operation rod can be used.

Also available as an **access hatch**, where the top opens 90° to allow you access to the roof.

Standard sizes available in square and rectangular Rainbowlites:

Standard Sizes available in Square and rectangular Nambowntes.								
400 x 400	600 x 600	900 x 600	1000 x 1000	1200 x 1200	*1500 x 1500	*1800 x 1800		
400 x 800	600 x 900	900 x 900	*1000 x 1500	*1200 x 1500	*1500 x 1800	*1800 x 2100		
	600 x 1200	900 x 1200	*1000 x 2000	*1200 x 1800	*1500 x 2100	*1800 x 2400		
500 x 1000	600 x 1500	900 x 1500		*1200 x 2100	*1500 x 2400			
	600 x 1800	900 x 1800		*1200 x 2400		*2000 x 2000		
750 x 750	600 x 2100	900 x 2100						

Round Domes:

*Not available in flat acrylic glaze 900 Ø

*In acrylic, this size is only available in the dome shape 1500 Ø

All glass pyramids, flat glass & flat acrylic units sizes are customizable 2000 Ø

600 x 2400

900 x 2400

Tel: +27 11 462 4448

750 x 900

Email: info@rainbowskylight.co.za

Web: www.rainbowskylight.co.za



standard rainbowlite



Domed Rainbowlite



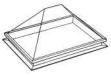
Round Rainbowlite



Flat Rainbowlite



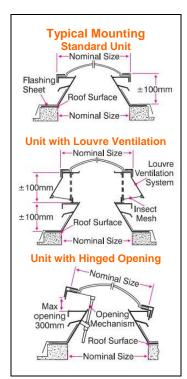
Square Rainbowlite **Pyramid**



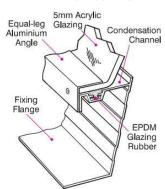
Rectangular Rainbowlite **Pyramid**



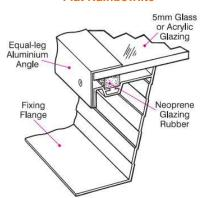
Opening Rainbowlite



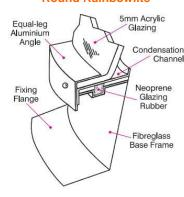
Cross section of Domed or Pyramid Rainbowlite



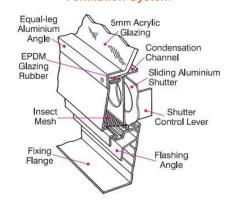
Cross Section of Flat Rainbowlite



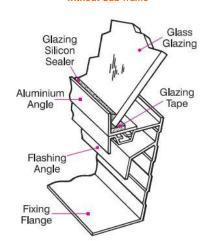
Cross Section of Round Rainbowlite



Cross Section of Rainbowlite Louvre Ventilation System



Cross Section of Glass Rainbowlite Pyramid without Sub-frame



Cross Section of Glass Rainbowlite Pyramid with Aluminium Sub-frame for larger sizes

